Source: Labor Insight (Burning Glass Technologies)

All Advertised Educational Qualifications

This report provides information on both the preferred and minimum/required education levels listed in job postings. For this reason, a job posting may be counted in more than one of the educational categories shown below.

Note: 43% of records have been excluded because they do not include a degree level. As a result, the chart below may not be representative of the full sample.

Nov. 01, 2021 - Nov. 30, 2021

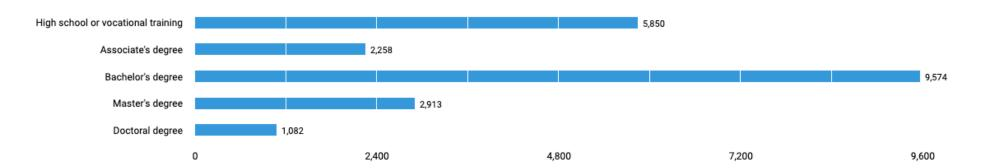
There are 29,101 postings available with the current filters applied.

There are 12,585 unspecified postings.

Included Postings

New postings, HWOL universe postings

Active Selections



Employers with the Most Job Openings

Nov. 01, 2021 - Nov. 30, 2021

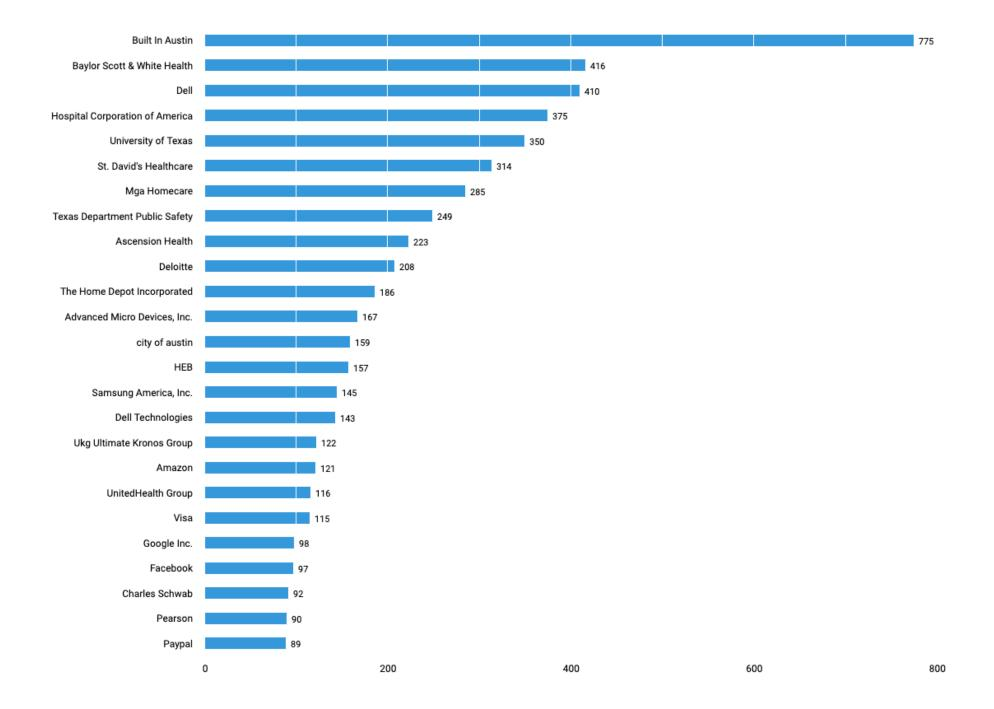
There are 29,101 postings available with the current filters applied.

There are 1,821 unspecified postings.

Included Postings

New postings, HWOL universe postings

Active Selections



Top Detailed Industries

Note: 41% of records have been excluded because they do not include an industry. As a result, the chart below may not be representative of the full sample.

Nov. 01, 2021 - Nov. 30, 2021

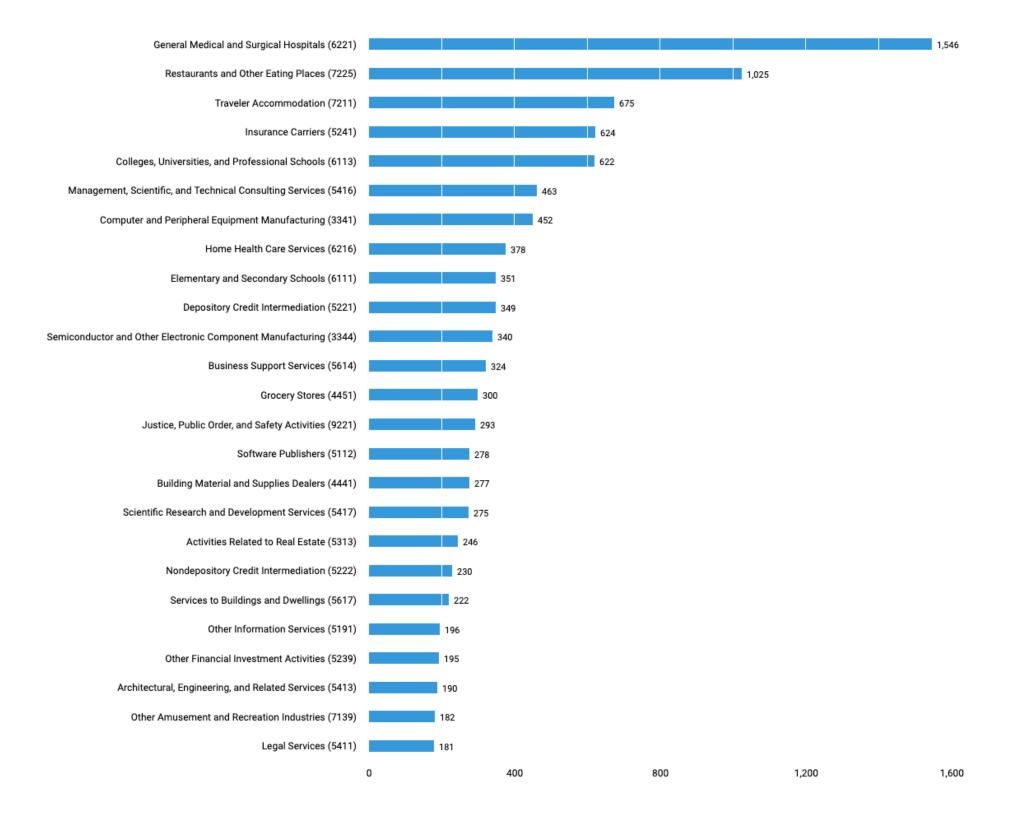
There are 29,101 postings available with the current filters applied.

There are 11,820 unspecified postings.

Included Postings

New postings, HWOL universe postings

Active Selections



Top Detailed O*Net Occupations

Nov. 01, 2021 - Nov. 30, 2021

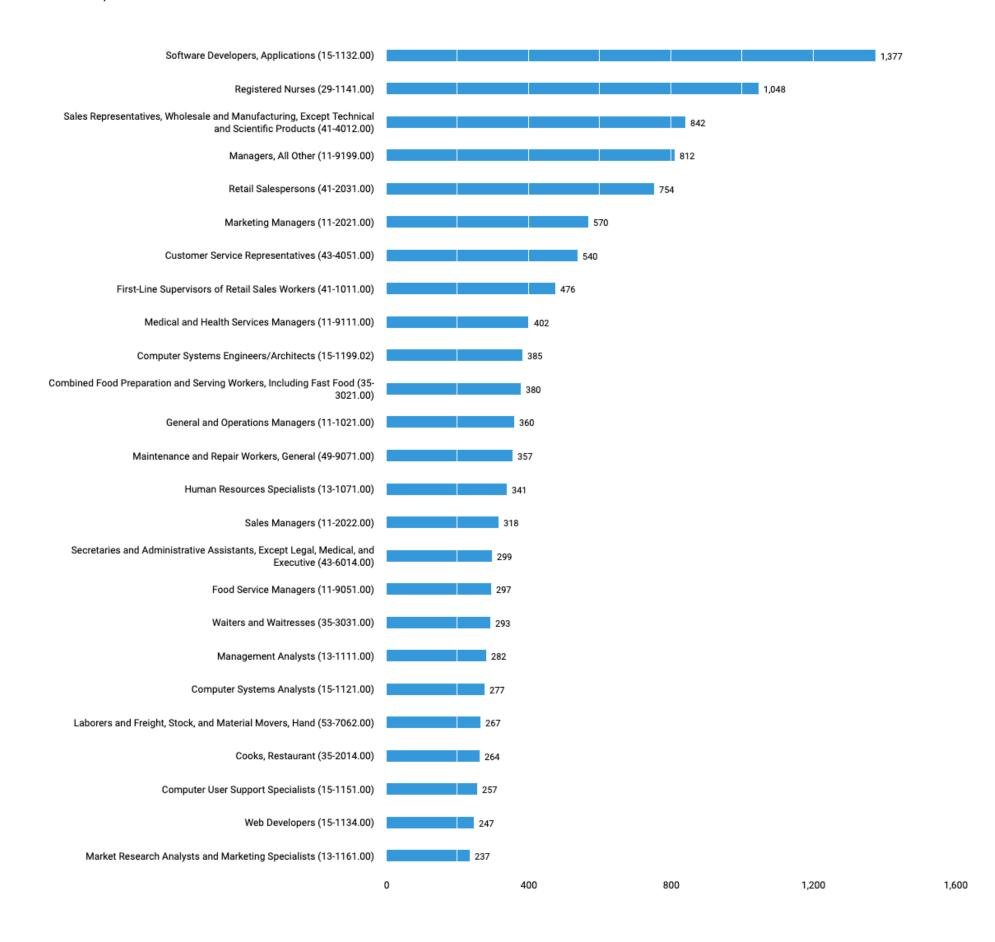
There are 29,101 postings available with the current filters applied.

There are 1,331 unspecified postings.

Included Postings

New postings, HWOL universe postings

Active Selections



Programs of Study in Greatest Demand

Note: 77% of records have been excluded because they do not include a program of study. As a result, the chart below may not be representative of the full sample.

Nov. 01, 2021 - Nov. 30, 2021

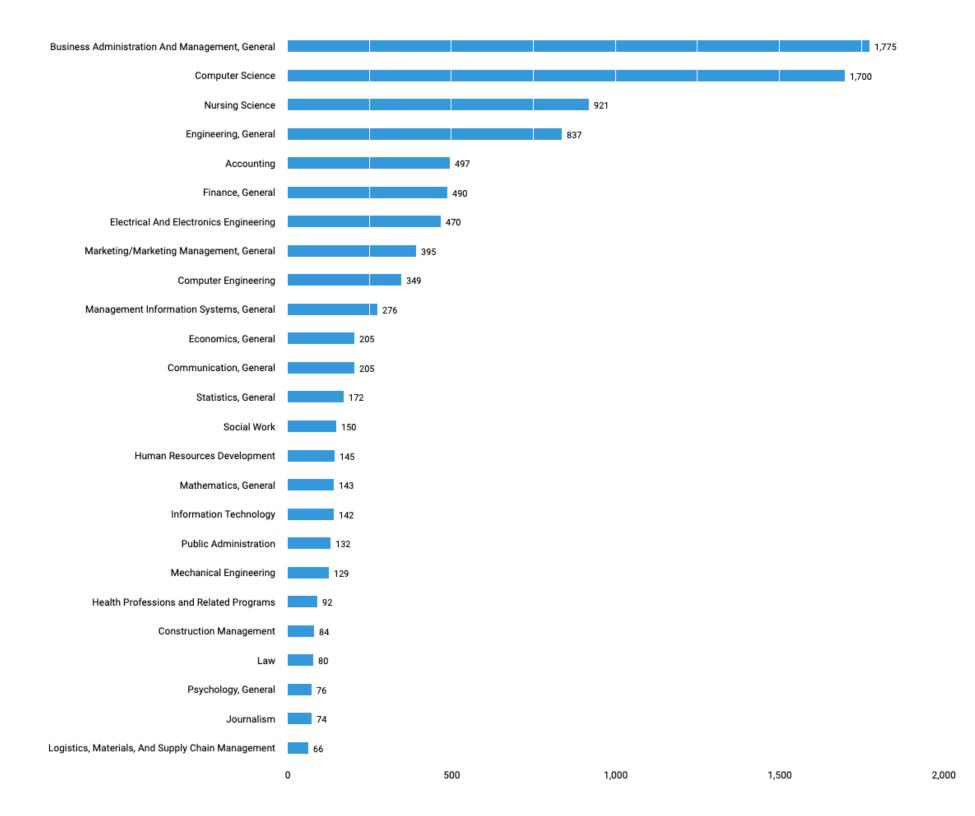
There are 29,101 postings available with the current filters applied.

There are 22,453 unspecified postings.

Included Postings

New postings, HWOL universe postings

Active Selections



Source: Labor Insight (Burning Glass Technologies)

Time Series Analysis

New Postings increased by 0.73% to 274,832 in the period 2019 - 2020

Jan. 01, 2010 - Dec. 16, 2021

There are 1,848,141 postings available with the current filters applied.

There are 0 unspecified postings.

Included Postings

New postings, HWOL universe postings

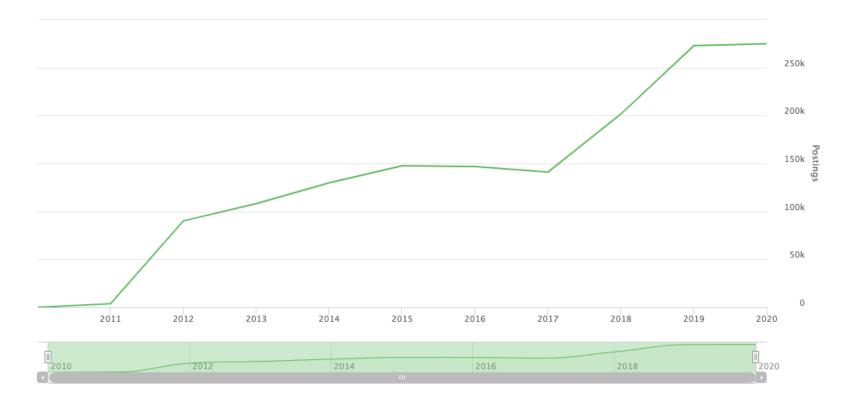
Active Selections

Custom range (Nov. 1, 2021 - Nov. 30, 2021) AND (MSA: Austin-Round Rock, TX (Metropolitan Statistical Area)) AND (Jobs Universe: HWOL) AND (Included Postings: All New Jobs)

Interval

Annually





Total postings